



Making Your Game More Social

Kelly Mayes

Who I Am





Kelly Mayes sisteralligator




"Social" on Roblox



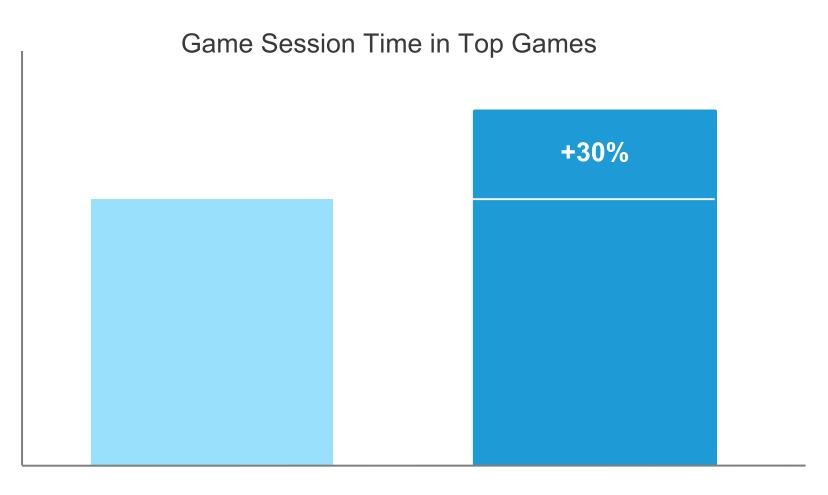
Make it easy for people to play with friends, and share their virtual lives.

Why is playing with friends important?



Playing with friends = Playing longer

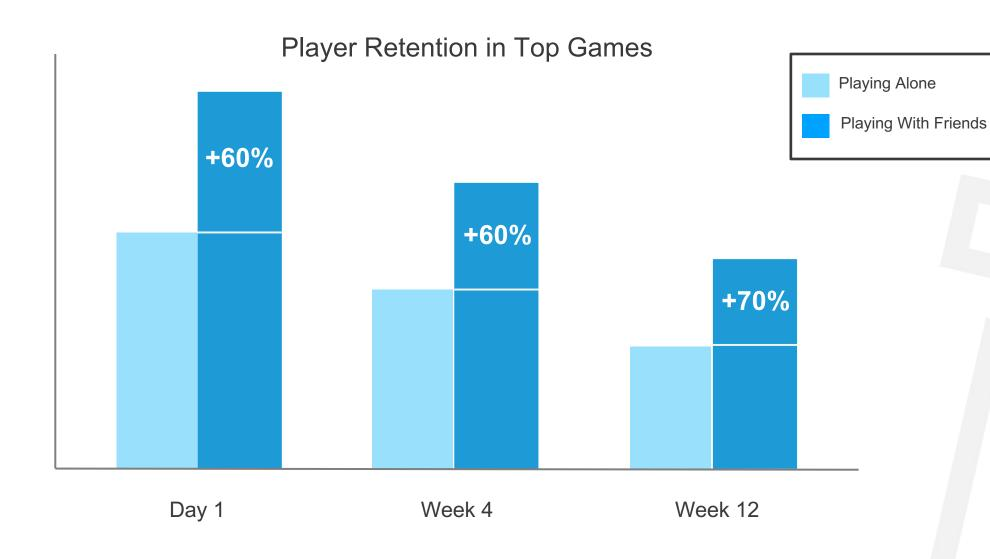




Playing with Friends

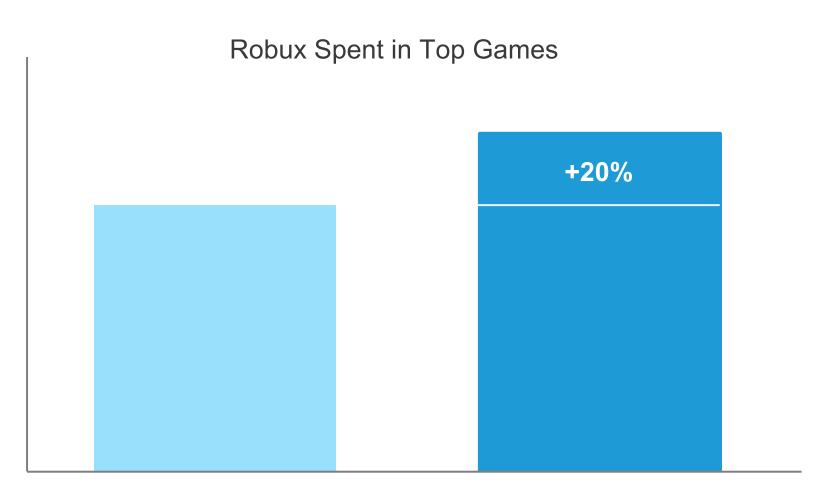
Playing with friends = Staying longer





Playing with friends = \$\$

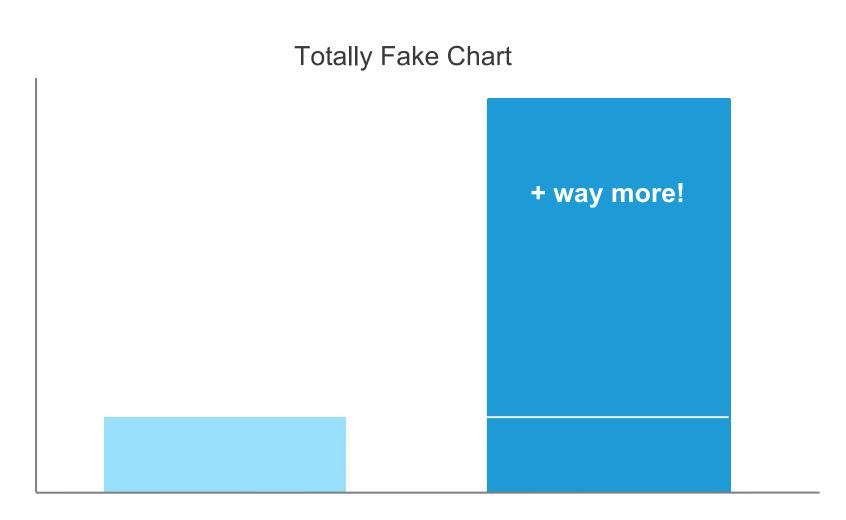




Playing with Friends

Playing with friends = More fun!





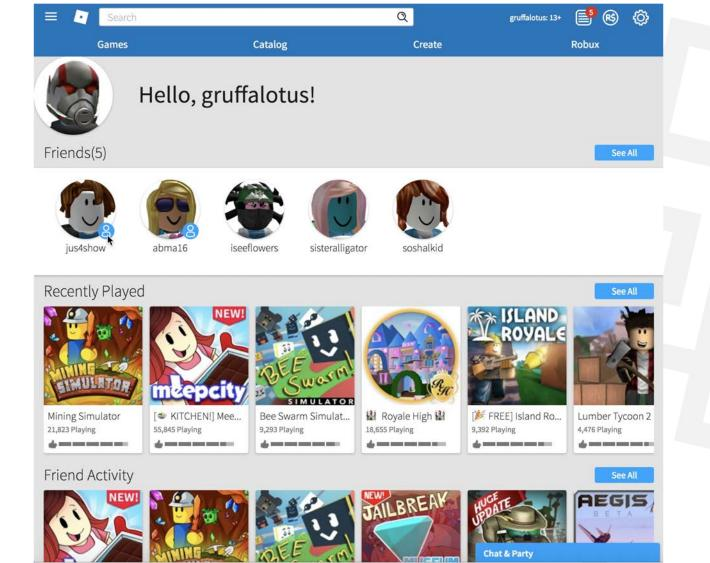
So how is Roblox helping people play with friends?



Roblox's Social Platform



- Share games
- See where friends are
- Join friends



Roblox's Social Platform



- Share games
- See where friends are
- Join friends
- Invite friends



Any game can be social.



Pro Tip: Teleport to Friend (Meep City)





Pro Tip: Invite to Team (Island Royale)





Pro Tip: Save room for friends





Pro Tip: Save room for friends



Configure Place

Basic Settings	Access
Game Icon Thumbnails	Playable devices:
Access	✓ Tablet
Permissions	☐ Console
Version History	
Developer Products	Game Access: Sell access to this game
Games	Maximum Player Count:
	10 🕈
	Server Fill:
	Roblox optimizes server fill for me
	Fill each server as full as possible
	Customize how many server slots to reserve 3
	Everyone \$
	VIP Servers:
	☐ Allow VIP Servers ❷
	Save Cancel

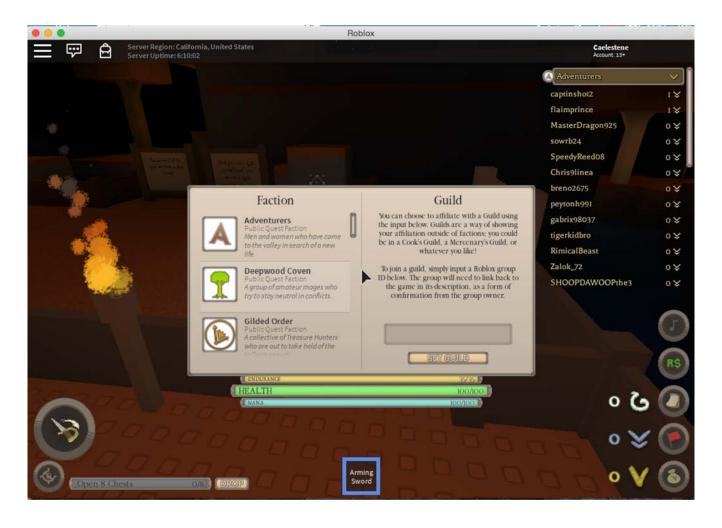
Pro Tip: Integrate Groups (Mining Simulator)





Pro Tip: Integrate Groups (Tales from the Valley)





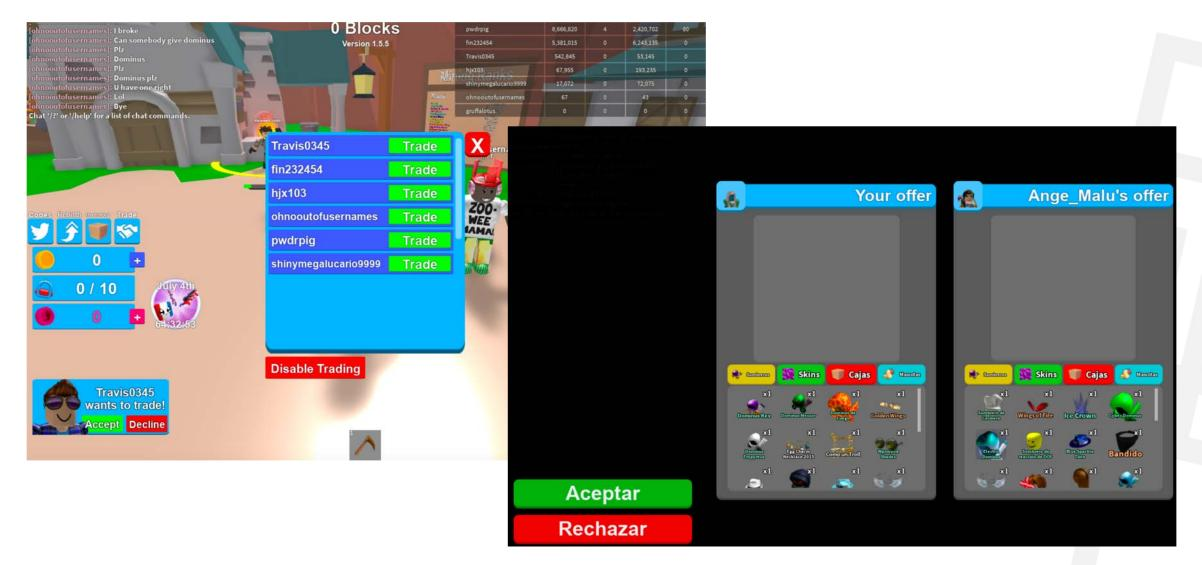
Pro Tip: Spectate Mode (Murder Mystery 2)





Pro Tip: Trading (Mining Simulator)





Pro Tips: Social Buffs



How players progress in your game:

\$\$ = fastest progression

Social actions = faster progression

Time = normal progression

The Future: Sharing your virtual life





Everyone has people to play with



"Living room" communication



Share in-game moments



Healthy communities



Q&A